

www.elginandhall.co.uk





### WELCOME

A Pryzm fireplace could be a rewarding addition to your home and its value. Since the foundation of our parent company in 1963, we have successfully continued to grow from our base in the North East of England. Every design is lovingly created here in the UK.

Over 56 years of continuous innovation and development has provided us with a collection of fires and fireplaces to suit any interior and lifestyle, whilst always adhering to our founding principles of elegance and simplicity. This timeless quality means your chosen fireplace will always be comfortably in agreement with your tastes in furnishing and décor.

You can rest assured that our fires are engineered, produced and tested for peak performance and reliability.

Our designs keep up with changing lifestyles and include features which only we can produce thanks to our investment in the latest machinery. At the same time, we depend on our craft skills to hand finish and polish each marble or timber piece to perfection. It is this balance of innovation and heritage that makes your Pryzm fireplace uniquely special.

As part of the BeModern® Group we manufacture a range of product in house, to include, surrounds, fires and fireplaces in marble, limestone and timber, as well as steel and cast stoves. Our bathroom and bedroom range suits both the traditional and contemporary home.



### CONTENTS

Introduction 4-7
Technical Spec 44-45
Our Brands 47

#### TIMBER

# Introduction ...8-9 Camino ...10-11 Vardo ...12-17 Huxton ...18-21 Velino ...22 Arana ...23

Caselli 26-27

#### MARBLE

Introduction	28-29
lmpero	30-33
Vistus	34-35
Cabrina	36-37
Alesso	38-39

#### Inset fires

22"	Inset	fires	40-4
16"	Inset	Fires	42-4

# UNIQUE FLAME & FUEL BED EFFECTS

SIT BACK, RELAX AND PREPARE FOR A SPELLBINDING PERFORMANCE AS YOU BRING THE PRYZM TO LIFE WITH ONE CLICK OF THE CONVENIENT REMOTE CONTROL.

It's the patented 5D flame effect which makes this centrepiece so unique and desirable. Discover the full, dramatic expanse of the panoramic screen as the fuel bed ignites with a hypnotic and mesmerising display of flickering flames. Appreciate the full contours of each LED flame which will dance before you upon a bed of ultra-real logs.

Remaining cool to touch, you will be forgiven and permitted to reach out and admire the handcrafted and hand painted logs, finished to a level of realism and artistry that will astound you. Locked into place and strategically positioned to create a natural composition, the logs will glow with smouldering illumination when your fireplace is ignited. For added depth, a secondary internal glowing log bed rests behind the glass, adding a deeper 5th dimension of illusion and enchantment. It's truly mesmerising.





### WHY CHOOSE PRYZM?

### CONTEMPORARY AND INNOVATIVE SOLUTIONS TO ENRICH, ASSIST AND ENHANCE MODERN DAY LIFE.



#### INNOVATION

Quick, clean and simple to install, the Pryzm will fit against any flat wall, with no need for messy and unsightly building work.



#### ECO DESIGN COMPLIANT

A 2kW output provides instant, comforting heat when you arrive home, supplements central heating or allows you to heat just one room when the weather is on the cooler side. Our flame-effect only option gives you the same delightful visual performance, but without the heat during the warmer months.



#### BRITISH STANDARDS

Our products are thoroughly tested to ensure that they meet the highest National and European standards of quality, safety and environmental performance.



#### 🌱 patent & design registration

An industry first in electric fire innovation, the Pryzm lives up to the reputation that preceds it. We have a patent filed to protect our unique 5D flame effect which delivers a realism which will amaze. The surround design registrations have also been filed, assuring that you are investing in a unique electric fireplace.

### REMOTE CONTROL 7 DAY PROGRAMMABLE THERMOSTAT

#### **5D FLAME EFFECT**

- Three entrancing flame effects
- Realistic log bed
- Smoulder and smoke effect

### MULTI LED EFFECT FUEL BED

- Distinctive fuel bed
- Ambient light from beneath pebbles
- Appearance of smouldering embers
- Select your desired hue
- Experience all 13 colour options on rotation

#### **PROGRAMMABLE**

- Daily and weekly programmable
- With three daily settings
- Automatic turn off when reaches the end of a schedule
- Automatic turn off when handset detects room has reached preferred level
- Advanced mode to override schedule

### **HEAT MANAGEMENT SYSTEM**

 7 Day Programmable Thermostatic remote control

### TIMER FUNCTION

- Will turn off automatically after a set period of time
- From half an hour and up to 9 hours

#### **OPEN WINDOW SENSOR**

- 'Window Open' warning and your fire will automatically turn off
- Fireplace will resume as programmed heat returns

# UNIQUE FEATURES

- Up to 2kW heat output
- 5D flame effect with three flame colour settings
- A multi LED effect fuel bed with 13 colour options and rotation setting
- Patent pending design
- **M** Realistic post flame smouldering smoke effect
- 7 Day Programmable Thermostatic remote control
- Eco Design Compliant
- Realistic, hand painted, loose log display
- Down lights illuminate the loose logs
- Panoramic glass screen for optimum flame performance
- Slowing ember effect with miniature pebble fuel bed

# PRYZM: DEFIANT IN STATURE AND SUPERIOR IN STYLE, THE PRYZM MAKES ITS PRESENCE FELT, ADMIRED AND DESIRED. INTRODUCTION TO TIMBER

The innovative design and smooth, clean lines combine to achieve the unique silhouette which makes this electric fireplace so distinctive. To ensure that the proportions marry your interior allowances, the Pryzm in timber finish is available in a choice of sizes

Let the Pryzm transform your home to a whole new level of contemporary living. Appearing to defy gravity, this wall mounted centrepiece will confidently grace your wall. Quick and easy to install, the look could not be easier to achieve with no need for a chimney or flue and no messy building work.

A removable plinth is available as an optional extra, if desired on the Camino & Vardo suites. Simply slide the plinth into place at the base to convert your fireplace into an equally impressive floorstanding model.





WALL MOUNTED



\*Plinth does not support suite weight | Suite must be wall mounted

#### **FINISHES**

ASH WHITE

ASH WHITE & CHICAGO CONCRETE



MÁTT CASHMERE & ANTHRACITE



#### FLAT WALL FITTING

Fitting comfortably against any flat wall (no chimney breast required), installation is quick and simple. Stability and support is supplied with an easy fit bracket which will be fitted to your wall, ruling out the need for messy building work.



#### **BUILD QUALITY**

It's this meticulous attention to detail and the considered refined features, synonymous with the Elgin & Hall brand, which give this fireplace the contemporary edge. Steeped in heritage, we are proud of our high quality standards, our craftsmanship and our visionary approach to design.



#### MADE IN BRITAIN

Designed, manufactured and hand finished in the UK, every edge of the surround has been mitred to ensure smooth contours and a flawless finish.

The craftsmanship that we devote to producing fireplaces in our workshops is matched by innovation. Our collections have clever touches and refinements, pioneered by our in-house technology; another reason why an Elgin & Hall fireplace is the perfect addition to your home.

# <u>CAMINO</u> 53"

TIMBER SUITE | WALL MOUNTED / FLOORSTANDING WITH OPTIONAL PLINTH

### A CONTEMPORARY CHIMNEY BREAST DESIGNED FOR A SIMPLE, FAST & EFFORTLESS INSTALLATION.

The desirable Camino wall mounted fireplace, is available in two stunning finishes and perfectly incorporates the Pryzm electric fire to create a beautiful, instant centrepiece. The perfect choice for a simple, quick and clean installation.

Complete with LED mood lighting situated under the plinth provides infinite colour and brightness settings by using our downloadable App on your smart phone or tablet. Or simply use the included handheld remote control offering 12 pre-set colours.

You can talk to Amazon Alexa or Google Assistant on the Camino. With your voice commands you can ask to change the colour and brightness of the LED mood lights to your preferred setting.

Note: Plinth does not support suite weight | Suite must be wall mounted with supplied fixing kit



























W1350 x D290mm H2009 + 244 WITH PLINTH











## VARDO 47"

TIMBER SUITE | WALL MOUNTED / FLOORSTANDING WITH OPTIONAL PLINTH

### A DESIRABLE DISTRACTION FROM THE ENDLESS RAPID PACE OF EVERYDAY LIFE, THE PRYZM IS SIMPLY SUBLIME.

Ideal for compact living spaces, the 47" Pryzm will fill your home with comforting heat, in an instant. Choose between two striking colour options: the new Ash White & Vintage Oak Grey or Matt Black & Anthracite, both deliver a bold statement that demands visual attention. You won't be disappointed by the dramatic flame performance. Captivating, engaging and intriguing, the 5D flame effects will mesmerize you.

A removable plinth is available as an optional extra. Simply slide into place at the base of the fireplace transforming it into a floorstanding suite.

Note: Plinth does not support suite weight | Suite must be wall mounted with supplied fixing kit



























W1200 x D277mm ASH WHITE H626 + 201 WITH PLINTH CASHMERE H609 + 201 WITH PLINTH









## VARDO 53"

TIMBER SUITE | WALL MOUNTED / FLOORSTANDING WITH OPTIONAL PLINTH

### PROVIDE A DRAMATIC UPLIFT TO YOUR LIVING SPACE WITH THE 53" PRYZM ELECTRIC FIREPLACE.

Allow the Pryzm to adapt to your life pattern; choose your level of instant heat, your flame effect, and your fuel bed glow, to suit your desired ambience. The dazzling 5D LED flame effect blends harmoniously with gentle illumination which glimmers impressively between tiny pebbles scattered across the expanse of the fuel bed. It's truly magical to observe and a delight to experience.

Available as an optional extra, a removable plinth permits you to quickly transform the look of your fireplace, as and when you wish. Convert your floating wall mounted surround with ease, simply by sliding the plinth into position at the base, transforming it effortlessly into a complete floorstanding model.

Note: Plinth does not support suite weight | Suite must be wall mounted with supplied fixing kit



























W 1350 x D277mm ASH WHITE H626 + 201 WITH PLINTH CASHMERE H609 + 201 WITH PLINTH









## VARDO 57"

TIMBER SUITE | WALL MOUNTED / FLOORSTANDING WITH OPTIONAL PLINTH

#### FOR ULTIMATE IMPACT, THE VARDO IS THE PERFECT CHOICE

The panoramic screen stretches across the width of the surround to showcase the 5D flame performance, created with advanced LED technology, exclusive to Elgin & Hall.

For an alternative yet equally stunning look, a removable plinth is available as an optional extra. The convenient plinth slides effortlessly into place at the base of the fireplace transforming it into a floorstanding model. Versatility and beauty combine to offer the ultimate centrepiece for your home.

Note: Plinth does not support suite weight | Suite must be wall mounted with supplied fixing kit

























W1450 x D277mm ASH WHITE H626 + 201 WITH PLINTH CASHMERE H609 + 201 WITH PLINTH









# HUXTON 41"

TIMBER SUITE | WALL MOUNTED

### PRYZM TAKES FIREPLACE DESIGN TO A WHOLE NEW LEVEL, QUITE LITERALLY.

This creative masterpiece will blend beautifully with any interior space, yet it comes alive with an array of dynamic features which will have you enthralled, hour after hour. A button click on the remote control ignites gentle illumination which glows in a variety of shades across the expanse of the dramatic, elongated fuel bed. For ultimate escapism, bask in the 2kW instant radiating heat accompanied with our 5D flame effect, an entrancing, mystical performance which will sooth and fascinate in equal measures.



























W1034 x H588 x D277mm







# HUXTON 51"

TIMBER SUITE | WALL MOUNTED

### DELIVER THE VISUAL ILLUSION OF LEVITATION, WITH PRYZM

The wall mounted Pryzm is a contemporary delight to behold. Easy fit wall brackets support your fireplace to deliver the visual illusion of levitation. Underscored with a dramatic floating hearth, the Pryzm takes fireplace design to a whole new level, quite literally.

































# VELINO <sup>52</sup>

TIMBER SUITE | FLOORSTANDING

### A BREATHTAKING DISPLAY OF VISUAL PERFORMANCE SET WITHIN A CLASSIC STYLE

An outstanding masterpiece with bold, clean lines, the Velino is instantly recognisable and deserves pride of place in your living space as you admire the benefits and features of this timeless composition.



W1320 x H1091 x D350mm



























# ARANA 50"

TIMBER SUITE | FLOORSTANDING

### REVOLUTIONARY STYLE INCORPORATING MESMERISING FLAME PERFORMANCE.

Emphasised by the dramatic symphony of flame effects and light illusions displayed across the expanse of the fuel bed, the Arana demands to be admired from every angle of your room. You simply have to see it for yourself.



W1270 x H1021 x D350mm



























# LAVINA 50"

TIMBER SUITE | FLOORSTANDING

### A DESIRABLE, CAPTIVATING FLAME EFFECT WITH COMFORTING HEAT.

The panoramic screen of the floorstanding Lavina stretches across the width of the surround to showcase the 5D flame performance, created with advanced LED technology. Versatility and beauty combine to offer the ultimate centrepiece for your home.

























W1270 x H851 x D350mm







# CASELLI 53"

TIMBER SUITE | FLOORSTANDING

### THE COMPACT CASELLI IS MODERN, STYLISH & AESTHETICALLY PLEASING.

The floorstanding Caselli suite provides all the style and functionality of its big brother, the Camino, with the convenience of an even quicker flat to wall installation. The lower stance of the Caselli provides the perfect area to house your television or prized artwork to your wall above.

Complete with LED mood lighting situated under the plinth provides infinite colour and brightness settings by using our downloadable App on your smart phone or tablet. Or simply use the included handheld remote control offering 12 pre-set colours.

You can talk to Amazon Alexa or Google Assistant on the Caselli. With your voice commands you can ask to change the colour and brightness of the LED mood lights to your preferred setting.

Note: Plinth is a fixed option only



























W1350 x H1150 x D290mm









# PRYZM:

ADORN YOUR LIVING SPACE WITH THE ULTIMATE IN LUXURY. HAND FINISHED TO PERFECTION.

### INTRODUCTION TO MARBLE

Our micro marble Pryzm fireplaces are a statement centrepiece which radiates elegance and sophistication.

Strong, smooth and cool to the touch, the beautiful variegated micro marble surface can only be fully appreciated first hand. Look, feel and admire the authentic finish created by small pieces of real marble which are finely crushed and reconstituted to give an authentic finish, without any natural imperfections.


Bold and dynamic, there is no denying the dramatic visual impact of this distinctive fireplace. Yet this dominant showpiece has the added ability to blend harmoniously with contemporary trends and interiors.



**FLOORSTANDING** 



WALL MOUNTED







#### MICRO MARBLE

Easy to clean and equally as easy on the eye, a micro marble fireplace will add that touch of elegance to your home. Durable and luxurious our micro marble is hand finished and polished to perfection to showcase every detail. Appreciate the uniformed natural markings synonymous with this refined and classic material.



#### FLAT WALL FITTING

This amazing transformation can be fitted in half a day at the very most. With no need for messy building work, a chimney or flue, the Pryzm will fit on any flat wall in your home. Then it's just a case of sitting back and watching the magic.



#### **BUILD QUALITY**

It's the attention to detail which adds to the appeal of the Pryzm. Using cutting edge CNC machinery to ensure precision, every micro marble surround is constructed, polished and finished to perfection, by hand, before being branded with the Elgin & Hall stamp of approval.



### MADE IN BRITAIN

As a leading British manufacturer, we are incredibly proud of the quality of our products. Every aspect is under our control to ensure that you receive the very best addition to your home. The craftsmanship which we devote to producing fireplaces in our UK workshops is equally matched by ground breaking innovation. It's this balance which makes your Elgin & Hall centrepiece uniquely special.

### IMPERO 47" 57"

MICRO MARBLE SUITE | WALL MOUNTED

### THE ASPIRATIONAL ADDITION TO YOUR HOME THAT YOU HAVE BEEN WAITING FOR.

Introducing the perfectly formed wall mounted Impero in wonderful White micro marble. Cleverly engineered wall brackets effortlessly hold this marble suite to your wall, creating a safe and secure installation. Luxury wall mounted marble at its best.

Available in two sizes to compliment both small or larger sized rooms.



























47" W1200 x H619 x D290mm

57" W1450 x H619 x D290mm







# IMPERO 47" 57"

MICRO MARBLE SUITE | FLOORSTANDING: COMPLETE WITH PLINTH

### ENTICING WARMTH ENROBED WITH LUXURY, THE IMPERO HAS IT ALL.

Allow the Impero to enrich your life with the convenience of instant, clean, comforting heat, accompanied by a breath taking visual display which will have you absorbed and fascinated for hours.

Available in two sizes complete with a fixed plinth, perfect for small or large sized rooms.

























47" W1200 x H810 x D290mm

57" W1450 x H810 x D290mm







# VISTUS 48"

MICRO MARBLE SUITE | FLOORSTANDING

### HARMONIOUS ILLUMINATION ENRICHED IN A TIMELESS SURROUND

Luxurious micro marble anchors the floorstanding Vistus giving it a powerful form. The dazzling 5D flame effect blends harmoniously with gentle illumination which glimmers impressively between tiny pebbles scattered across the expanse of the landscape fuel bed.



























W1220 x H830 x D400mm







# CABRINA 52"

MICRO MARBLE SUITE | FLOORSTANDING

### INSPIRING AESTHETICS, ENCOMPASSING WARMTH AND REVOLUTIONARY FLAMES DESIGNED TO AMAZE.

The Cabrina in 52" will add a touch of elegance to your home with its naturally iconic design. Perfectly marrying the portrait Pryzm electric fire, the Cabrina provides the ultimate escapism. Durable and luxurious Manila or White micro marble is hand finished and polished to perfection. This provides an unrivalled smooth to the touch and uniformed natural aesthetic, without any imperfections.



































# ALESSO 48"

MICRO MARBLE SUITE | FLOORSTANDING

## LUXURY, ENTICING WARMTH AND TIMELESS STYLE, A MASTER CLASS IN FIREPLACE DESIGN.

The Alesso in 48" encompasses the dramatic expanse of the portrait Pryzm electric fire and the ultra-real hand painted logs. The Alesso, with its more traditional portrait stance, is expertly hand finished in Manila or White micro marble with an easy clean Anthracite trim.



























W1220 x H1000 x D400mm







## 22" PRYZM FIRE

INSET ELECTRIC FIRE

#### PERFECTLY COMPLIMENT YOUR STUNNING ELGIN & HALL MARBLE SURROUND

There's no denying the visual impact of the 22" Pryzm inset electric fire. The panoramic glass screen ensures optimum flame performance and the glowing ember effect with miniature pebble fuel bed can be truly appreciated. A 7 day programmable thermostatic remote control adds the convenience of controlled heat.

#### CHOLLERTON TRIM

The Chollerton trim has a stylish extruded curved profile and is ideal for larger surrounds. Available in a choice of 3 finishes. Ask your retailer how to find your perfect micro marble surround from our Elgin & Hall range. Or view our range at elginandhall.co.uk



BLACK NICKEL



CHROME



BRUSHED STEEL



#### **CAST STOVE FRONT**

Experience the look and feel of a real stove with the Cast Stove Front in Matt Black finish. Fixes directly onto our Pryzm electric fire so you can enjoy controllable flames with a traditional stove appearance.





MATT BLACK

#### **EDGE TRIM**

The Edge trim with its minimalistic design aesthetics is an instant icon. Available in a choice of 2 finishes.



BLACK NICKEL



CHROME





















## 16" PRYZM FIRE

INSET ELECTRIC FIRE

#### THE NEXT GENERATION IN INSET ELECTRIC FIRES

Let the new 16" Pryzm inset electric fires transform your home to a new level of contemporary living. The glorious patent pending 5D flame effect and loose logs create a new level of realism. Enjoy the 2kW heat output at your convenience with the 7 day programmable thermostatic remote control. Select your perfect style from a wide choice of fascia's shown below.







#### TRIM COLOUR OPTIONS





















#### TRIM COLOUR OPTIONS





BLACK NICKEL



CHROME



BRUSHED STEEL

#### BELMONT FRET OPTIONS





**BRASS** 



BLACK / CHROME BLACK NICKEL



#### BRANTLEY FRET OPTIONS



CHROME



BRASS



BLACK NICKEL

#### HAMPDEN FRET OPTIONS



CHROME



BRASS / BLACK



CHROME / BLACK BLACK NICKEL





















## TECHNICAL SPECS

### TIMBER SUITES

DESCRIPTION	SIZE	FINISH	ENGINE	HEAT OUTPUT	TOP WIDTH	FLAT WALL FIX	HEARTH / PLINTH
arana 50"	W1270 (50") x H1021 x D350mm	А	750P	2kW	50"	YES	FIXED HEARTH
CAMINO 53"	W1350 (53") x H2253/2009 x D290mm	B or D	1000	2kW	48"	YES	OPTIONAL PLINTH
CASELLI 53"	W1350 (53") x H1150 x D290mm	B or D	1000	2kW	48"	YES	FIXED PLINTH
HUXTON 41"	W1034 (41") x H588 x D277mm	A or C	750	2kW	36"	YES	NO
HUXTON 51"	W1284 (51") x H588 x D277mm	A or C	1000	2kW	46"	YES	NO
LAVINA 50"	W1270 (50") x H851 x D350mm	А	750	2kW	50"	YES	FIXED HEARTH
VARDO 47"	B) W1200 (47") x H827/626 x D277mm C) W1200 (47") x H810/609 x D277mm	B or C	<i>7</i> 50	2kW	42"	YES	OPTIONAL PLINTH
VARDO 53"	B) W1350 (53") x H827/626 x D277mm C) W1350 (53") x H810/609 x D277mm	B or C	750	2kW	48"	YES	OPTIONAL PLINTH
VARDO 57"	B) W1450 (57") x H827/626 x D277mm C) W1450 (57") x H810/609 x D277mm	B or C	1000	2kW	52"	YES	OPTIONAL PLINTH
VELINO 52"	W1320 (52") x H1091 x D350mm	А	750P	2kW	52"	YES	FIXED HEARTH

### MICRO MARBLE

DESCRIPTION	SIZE	FINISH	ENGINE	HEAT OUTPUT	TOP WIDTH	FLAT WALL FIX	HEARTH / PLINTH
ALESSO 48"	W1220 (48") x H1000 x D400mm	E or F	750P	2kW	48"	YES	HEARTH
Cabrina 52"	W1320 (52") x H1040 x D400mm	E or F	750P	2kW	52"	YES	HEARTH
IMPERO 47" (WM)	W1200 (47") x H619 x D290mm	F	<i>7</i> 50	2kW	42"	YES	NO
IMPERO 57" (WM)	W1450 (57") x H619 x D290mm	F	1000	2kW	52"	YES	NO
IMPERO 47" (FS)	W1200 (47") x H810 x D290mm	F	750	2kW	42"	YES	FIXED PLINTH
impero 57" (FS)	W1450 (57") x H810 x D290mm	F	1000	2kW	52"	YES	FIXED PLINTH
VISTUS 48"	W1220 (50") x H830 x D400mm	E or F	<i>7</i> 50	2kW	48"	YES	HEARTH

#### 2kW INSET ELECTRIC FIRES

MODEL	TRIM	WIDTH	HEIGHT	INSET DEPTH	TRIM FINISH	FRET FINISH	
16" PRYZM	CHOLLERTON	512mm	611mm	140mm / 75mm*	CHROME OR BLACK NICKEL	CHROME OR BLACK NICKEL	
	EDGE	510mm	611mm	140mm / 75mm*	CHROME OR BLACK NICKEL	CHROME OR BLACK NICKEL	
	DEVOTION	510mm	606mm	140mm / 75mm*	BRASS, BRUSHED STEEL, CHROME, BLACK NICKEL	BRASS, BRUSHED STEEL, CHROME, BLACK NICKEL	
	devotion & belmont	510mm	606mm	140mm / 75mm*	BRASS, BRUSHED STEEL, CHROME, BLACK NICKEL	BRASS, CHROME, BLACK NICKEL, BLACK/CHROME	
	devotion & hampden	510mm	606mm	140mm / 75mm*	BRASS, BRUSHED STEEL, CHROME, BLACK NICKEL	BRASS/BLACK, CHROME, CHROME/BLACK, BLACK NICKEL	
	devotion & brantley	510mm	606mm	140mm / 75mm*	BRASS, CHROME, BLACK NICKEL	Brass, Chrome, Black Nickel	
22" PRYZM	CHOLLERTON	614mm	611mm	140mm / 75mm*	Brushed Steel, Chrome, Black Nickel	BRUSHED STEEL, CHROME, BLACK NICKEL	
	EDGE	612mm	611mm	140mm / 75mm*	CHROME, BLACK NICKEL	CHROME, BLACK NICKEL	
	CAST STOVE FRONT	668mm	672mm	140mm	MATT BLACK	MATT BLACK	

PAINTED FINISHES



C

**ASH WHITE** 

MATT CASHMERE

& ANTHRACITE



ASH WHITE & VINTAGE OAK GREY



ASH WHITE & CHICAGO CONCRETE MARBLE FINISHES



MANILA



WHITE

FIRE TRIM FINISHES



BLACK NICKEL



CHROME



BRASS



BRUSHED STEEL



MATT BLACK

FRET FINISHES

















## COLLECT THE NEW ELGIN & HALL BROCHURE FROM YOUR LOCAL RETAILER



HEATING HOMES FOR GENERATIONS

## bemodern®

FOR MORE INFORMATION ON OUR OTHER BRANDS, PLEASE CONTACT THEM BELOW.



REVOLUTIONIZING FLAMES

WWW.ELGINANDHALL.CO.UK/COLLECTION/PRYZM TEL: 0191 430 9434



B D I T I S H M A D E

WWW.ELGINANDHALL.CO.UK TEL: 0191 430 9434

## **BROSELEY**

WWW.BROSELEYFIRES.COM TEL: 0191 486 8006

## evolution

WWW.BROSELEYFIRES.COM TEL: 0191 486 8006



ATLANTABATHROOMS.COM TEL: 0191 428 0444 www.elginandhall.co.uk



### 

Be Modern Ltd | 19/34 Bedesway | Bede Industrial Estate Jarrow | Tyne and Wear | NE32 3BE Telephone: 0191 430 9434 | Fax: 0191 580 5005

Email: enquiries@elginandhall.co.uk



Patent Pending UK Registered Designs

Elgin & Hall hold design copyright and registration of design for its product ranges. Elgin & Hall are continually striving to improve and develop their range of products. It is important, therefore, to check details before ordering as sizes and specifications may change without prior notice. Whilst every effort is made to ensure accuracy and colour, it is not always possible to obtain perfect reproduction because of the materials and printing processes used. © Elgin & Hall October 2019